



NEW PRODUCT OVERVIEW

strictly confidential documentation ENG - 04.2011



UPDATES ON EXISTING MODELS



Matt Silver

P165

New double coated metal finish featuring a first polyester powder coating, finished with a second layer of transparent polyester powder.

The final effect is a trendy and material colour which recalls a hi-tech satin aluminium finish.

CS/93 Air

Structure: P165 matt silver

Extremely versatile and easy to match.

Seat and backrest: 450 Net steel mesh, 459 Net white mesh, 460 Net grey mesh, AV0 Nancy white mesh AV7 Nancy sahara, AV1 Nancy cord mesh, AJ0 Tarifa white mesh, AJ9 Tarifa black mesh

CS/1112 Exia

Structure: P165 matt silver

Seat: P111 white, P128 wenge, P201 walnut, P810

cement, 057 white pp cord

CS/1105 Giga

Structure: P165 matt silver

Seat: P111 white, P128 wenge, P201 walnut, P810

cement, 057 white pp cord

CS/1038 Ice

Structure: P165 matt silver

Shells: P791 glossy black, P799 glossy optic white, P266 transparent smoked grey, P796 transparent green, P848 transparent, P850 transparent coffee, P851 transparent orange, P852 transparent red, P853 transparent fuchsia

CS/1273 L'eau

Structure: P165 matt silver

Shells: P266 transparent smoked grey, P296 transparent aquamarine, P848 transparent, P851 transparent orange,

P852 transparent red

CS/1010 Swing

Structure: P165 matt silver

Seat and backrest: 315 black regenerated leather, 463 coffee regenerated leather, 474 white regenerated leather,

D03 taupe regenerated leather

CS/4044-VQ / CS/4044-VR Key Structure: P165 matt silver

Top: GAB acid etched black frosted glass, GAW acid

etched extrawhite frosted glass

CS/4010-MV 110 Baron (leg A/B)

Structure: P165 matt silver Top: GN frosted glass

CS/4010-MV 130 Baron (leg A/B)

Structure: P165 matt silver

Top: GN frosted glass, GXW extrawhite frosted glass

CS/4010-ML 110 Baron (leg A/B)

Structure: P165 matt silver

Top: P810 cement, P510 slate grey

CS/4010-ML 130 Baron (leg A/B) Structure: P165 matt silver

Top: P810 cement, P510 slate grey

CS/4011 Airport

Structure: P165 matt silver

Standard tops

calligaris ()

UPDATES ON EXISTING MODELS

UPDATES ON EXISTING MODELS



Graphite

P132 - P173

New black/graphite aniline stain finish (P132) on solid beech, that does not mask the grain of the wood; used with the graphite finish (P173) on plywood seats and backrests.

CS/50 Vertigo Frame: P77 chrome - Seat: P173 graphite

CS/207 Skip Frame: P132 graphite - Seat: P173 graphite

CS/260 Latina Frame: P132 graphite - Standard covers

CS/274-A Class Plus Frame: P132 graphite - Backrest: P173 graphite Seat: B51 Brighton black

CS/4039 Park Column: P173 graphite - Top: P173 graphite

CS/4058-XLL 180 Omnia Structure/Top: P173 graphite

CS/4058-LL 160 Omnia Structure/Top: P173 graphite

CS/5047-Q / CS/5047-R House Legs: P77 chrome - Top: P173 graphite

CS/516-P / CS/516-G Double Frame: P173 graphite

CS/6018-1 / CS/6018-3 Modus

Base: P77 chrome - Structure and doors: P173 graphite

CS/5043-Q / CS/5043-R / CS/5043-S Element Structure: P132 graphite - Standard tops

CS/6026 Inbox Structure: P173 graphite

Doors: GAB acid etched black frosted glass

CS/5057 Memorabilia

Structure: P132 graphite, P94 matt optic white



Stone grey ceramic

P133

The laminated ceramic glass is a self holding product of 11 mm thickness. Thanks to a special process carried out in autoclave, it is manufactured by coupling one ceramic plate (porcelain tiles - 3 mm thick) to a tempered floating glass (8 mm thick).

The porcelain tile is a ceramic material obtained using a mixture of stoneware composed by clay and valuable raw materials, which are mixed, body tinted, compacted whilst high pressure is applied and finally fired at 1200 °C. The porcelain tile working surface features exceptional performances in terms of deep abrasion, stain, thermal shock and chemical resistance. It's easy to clean and very hygienic because it does not absorb liquids and does not release harmful substances.

CS/4058-XLL 180 Omnia Structure: P173 graphite Top: P133 stone ceramic

CS/4011 Airport

Structure: P118 black nickel Top: P133 stone ceramic

Top: P133 stone ceramic

CS/4010-MV 180 Baron Structure B (only leg B): P118 black nickel



Black nickel

P118

New double coated metal finish featuring a first transparent polyester powder coating, finished with a second layer of pigmented transparent polyester powder. This exclusive finish, which recalls the colour of unvarnished metal, is extremely refined and easy to match.

CS/1053 Mya Structure: P118 black nickel Seat and backrest: B45 Brighton cord, B49 Brighton grey, B51 Brighton black

CS/1069 Air High Structure: P118 black nickel Mesh: AJ0 white Tarifa Net. AJ9 black Tarifa Net

CS/1022-LH New York Structure: P118 black nickel

Seat and backrest in leather: 705 optic white, D04 taupe

CS/4060-R / CS/4060-FRW Axel Structure: P118 black nickel

Top: P201 walnut, P128 wenge, P173 graphite

CS/4010-ML 180 Baron Strcture B (only leg B): P118 black nickel Top: P133 stone ceramic


CS/4011 Airport Structure: P118 black nickel Top: P133 stone ceramic



Matt optic white polypropylene

P964

CS/1042 Area 51 CS/1271 Crossover CS/1246 Congress CS/3307 Candy CS/1085 Hero



Optic white leather

705

Items in 700 white leather will be now available also in 705 optic white leather.



Taupe polycarbon

P837

CS/1263 Parisienne



Taupe polycarbon

P837

CS/1030 Jam



Smoked grey glass

GTG

CS/5031 Blade CS/507-R Real



Transparent extraclear glass

GXT

CS/4057-R Tower



Glossy taupe lacquer

P48

CS/6004-7 L / CS/6004-7 R Seattle

CS/4043 Odissey Base: P48 glossy taupe

Top: GXW extrawhite frosted glass



Matt taupe lacquer

P176

CS/207 Skip

CS/5029 Bubble

CS/5061-A / CS/5061-B / CS/5061-C Island


Base: P176 matt taupe Top: P48 glossy taupe



Coffee regenerated leather

463

CS/1257 Boheme



AV1

CS/93 Air CS/1069 Air High



Taupe polypropylene

P900

CS/1042 Area 51 CS/1271 Crossover CS/1246 Congress CS/3307 Candy



Cement laminate

P810

CS/4031-ML 110 Performance CS/4031-ML 130 Performance



D05 Ivory

D06 Sand





 30° $\cancel{\triangle}$ \cancel{P}

Sandwell Fabric

D08 Cord

CS/260-H Latina housse

Anaïs



CS/1266-LH

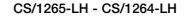
Chair with wooden frame entirely padded with foam and upholstered with leather (legs included). The coneshaped legs and the slightly curved back give to the chair a sophisticated and slim look.

The seat supported by elastic belts ensures high comfort

Seams and chair rubber feet are in the same colour as the leather except for the taupe version which is supplied with black rubber feet.

FINISHING MATERIALS

705 optic white leather . 683 black leather D04 taupe leather



The chair recalls the shape and the comfort of the CS/1022 New York model with a 30x15 mm rectangular section metal tube structure. The cantilever base version is supplied with transparent plastic glides to increase stability.





FINISHING MATERIALS	
Frame	Seat and Back
P77 chrome	705 optic white leather 683 black leather D04 taupe leather

Basil

Excellently priced kitchen (or Home Office) chair. The shell is in Restilon® (structural polymer composite with mineral fillers) and is moulded with a co-injection of 35% recycled material. The shape of the seat resembles that of a basil leaf. The central rib becomes both a structural and decorative feature of the product. The shell can be fitted onto 7 different types of frame from the Jam series, as well as onto a new wooden frame, to satisfy any requirement.

CS/1348

Chair on wooden frame with four rectangular-section, slightly tapered legs.

Frame: P02 bleached beech, P132 graphite

CS/1359

Four-legged metal frame from the Jam series, painted the same colour as the shell. Frame: P77 chrome, P95 satin-finish steel, P94 matt optic white, P176 matt taupe, P160 matt red, P139 matt mustard yellow.

CS/1357

Chair with metal sled base from the Jam series. Frame: P77 chrome

CS/1358

Chair with metal spider-leg base from the Jam series. Frame: P77 chrome

CS/1366

Office chair with caster-mounted frame from the Jam series.

Frame: P77 chrome

CS/1354

Low metal stool frame from the Jam series. Frame: P77 chrome

CS/1355

High metal stool frame from the Jam series. Frame: P77 chrome

CS/1356

Metal stool with gas piston from the Jam series.

Frame: P77 chrome





FINISHING MATERIALS

CS/1358

Shells

CS/1357

P964 matt optic white P946 red P900 taupe P973 mustard yellow

Bess



CS/1294 - CS/1294-GU - CS/1294-LH

Dining wooden chair, with seat supported by elastic belts and shell padded with foam and upholstered to be assembled on a hardwood frame.

The triangular shape of the wooden frame and legs grant the same strength reducing the aesthetic thickness of the seat providing an elegant impact.

FINISHING MATERIALS	
Frame	Seat
P93 glossy optic white P128 wenge P132 graphite P201 walnut	B45 Brighton cord B47 Brighton coffee B51 Brighton black 344 Gummy optic white 357 Gummy black AJA Gummy taupe 683 black leather 705 optic white leather D04 taupe leather

L'Eau



CS/1288 - CS/1269 - CS/1270

Stool from the L'Eau family suitable for three frame versions CS/1039 - CS/1049 - CS/1050. The SAN Plastic shell has the same design of the L'Eau chair CS/1273.

Frame Seat P95 satin finished steel P77 chrome P296 transparent smoked grey P296 transparent aquamarine P848 transparent P851 transparent orange

P852 transparent red

Bess



CS/1367 - CS/1367-GU - CS/1367-LH

Metal chair with shell from Bess model CS/1294 with non-removable covers. Stool made in tube with new 30x10 mm rectangular section. The arrangement of the legs crossways at the front and lengthways at the back highlights the slim section of the tube, giving the chair a refined and elegant look.

FINISHING MATERIALS	
Frame	Seat
P77 chrome P118 black nickel	B45 Brighton cord B47 Brighton coffee B51 Brighton black 344 Gummy optic white 357 Gummy black AJA Gummy taupe 683 black leather 705 optic white leather D04 taupe leather

Axel



CS/4060-FRW - CS/4060-R

Wooden table top supported by two separate "x" shaped metal trestles. Each trestle is the result of two 80x40 mm rectangular metal tubes, joint together.

The two supports have a slight inclination once assembled to the top.

CS/4027-R and CS/4027-FRW Parentesi tops are used for fixed and extending versions.

Dimensions:

Fix version: 100x200 - H 75 cm

Extending version: 100x180(300) - H 75 cm

Frame Top P77 chrome P201 walnut P118 black nickel P128 wenge P173 graphite

Blitz



CS/4062-BOOK - CS/4062-R - CS/4062-O

Restyling of the CS/35-O, CS/35-R and CS/35-BOOK folding tables. Frames are now available in P94 matt optic white and the new melamine tops are in RAL 9016 white. New type of wheel in the same colour as the structure, fitted with a brake. Handle with new Calligaris logo.

Dimensions:

O: 40(80)120 - H 74 cm R: 40(80)120 - H 74 cm Book: 40(80)110 - H 74 cm

Frame Top P94 matt optic white P94 matt optic white

Omnia XL



CS/4058-XLL 180

Extendible table from the Omnia CS/4058 family with a new double folding extension mechanism contained within the frame. Extensions are in the same colour as the top. New built-in grey satin finished handles are positioned on both extensions and on the trestle to allow easier table opening.

Dimensions: 100x180(240-300) - H 75 cm

FINISHING MATERIALS		
Frame	Тор	
P201 walnut	P201 walnut	
P64 glossy white	P64 glossy white	
P173 graphite	P173 graphite	

Base



CS/5076

Bridge-style TV unit accessory to be used on top of benches or sideboards, to hold and contain any digital device (dvd player, decoder, etc.). Made of 10 mm curved, clear glass.

Dimensions: 90x35 - H 12.5 cm

Lune



CS/5074

Smoked grey, round-shaped, wall hanging mirror. The pattern features etched circles on the surface.

Dimensions: Ø 90 cm

FINISHING MATERIALS

GTR transparent glass GTG smoked grey glass

FINISHING MATERIALS

GMR mirror

Enter



CS/5077

Bridge-style console table in 10 mm curved glass. The top is slightly curved on one side.

Dimensions: 110x33 - H 73 cm

Pleasure



CS/5075-G / CS/5075-P

Rectangular wall mirrors that can be hung either vertically or horizontally. The flat central mirror is surrounded by a raised frame made of curved silvered glass, 10 cm wide, with open angles and rounded corners.

Dimensions:

CS/5075-G: 67x177 cm CS/5075-P: 67x100 cm

FINISHING MATERIALS

GTR transparent glass GTG smoked grey glass FINISHING MATERIALS

GMR mirror

Cream



CS/1369

Chair with seat and backrest in co-injection moulded Restilon® (structural polymer composite with mineral fillers). Frame in solid, oval-section wood.

The idea on which this product is based is to create a seat that harmoniously combines wood-plastic materials. The entire design focuses on the joints, which are particularly evident in the backrest, more discrete under the seat. The design challenge lay in the diametrically opposed nature of the two materials: wood, noble and full of tradition, and plastic, the result of technological research with significant production constraints.

FINISHING MATERIALS	
Frame	Seat and Back
P02 bleached beech	P964 matt optic white P946 red P900 taupe P973 mustard yellow
P94 matt optic white	P900 taupe P973 mustard yellow
P132 graphite	P964 matt optic white P900 taupe

Even Plus



CS/1375 - CS/1375-GU - CS/1375-LH

Restyling of the Even CS/1093 armchair, with new backrest featuring a tapered profile and metal structure recessed flush with the backrest.

FINISHING MATERIALS	
Frame	Seat
P77 chrome	B45 Brighton cord B49 Brighton grey B51 Brighton black 344 Gummy optic white 356 Gummy coffee 357 Gummy black 705 optic white leather 470 coffee leather 683 black leather
P118 black nickel	705 optic white leather 470 coffee leather 683 black leather D04 taupe leather

Even Plus



CS/1295 - CS/1295-GU - CS/1295-LH

Restyling of the Even CS/1023 chair with new backrest featuring a tapered profile and metal structure recessed flush with the backrest. This new design makes it possible to maintain the model's typical clean lines, while ensuring excellent ergonomic comfort.

Juliet



CS/1368 - CS/1368-GU

Chair with metal frame and 20x20 tapering squaresection legs. The seat is made with elastic straps while the backrest is upholstered using a mesh and compensating rubber. Upholstery in fully removable fabric or non-removable Gummy. The seat features soft, slim lines. The backrest, which has a small, "crescent moon-shaped" aperture at the bottom, is 106 cm high and is suitable for use with large-sized tables.

FINISHING MATERIALS	
Frame	Seat
P77 chrome	B45 Brighton cord B51 Brighton black 344 Gummy optic white 357 Gummy black AJA Gummy taupe

Cream



CS/4063-R - CS/4063-Q

Extending wood table in two sizes from the Cream series. Tops in Mdf with chamfered edge and rounded corners. Epoxy powder painted in P94 matt optic white finish, with frame in the same shade. Four wooden legs fixed to the frame. Central fold-out extension with edge, finish and thickness the same as the top.

Dimensions: 90x90(130) - H 75 cm 90x130(180) - H 75 cm

FINISHING MATERIALS	
Legs	Тор
P02 bleached beech P132 graphite P94 matt optic white	P94 matt optic white

Happy



CS/4066-VR

Extending kitchen table. The 80x40 mm rectangularsection metal trestle structure features a new semiautomatic vertical extension system with swing action. The top remains flush with both the trestles and the side edge concealing the thickness of the glass.

Dimensions: 120(180)x80 - H 75 cm

FINISHING MATERIALS

Frame	Top and extension leaves
P165 matt silver	GN frosted glass GXW extrawhite frosted glass
P77 chrome	GB black frosted glass GXW extrawhite frosted glass

Gemini



CS/4051-A

Fixed table made entirely of a 12 mm clear, tempered glass. Cigar-shaped top fitted with stainless steel plates for attachment of the trestle legs, which are made of very thick glass.

Dimensions: 240x110 - H 74 cm

Orbital



CS/4064

The Orbital table is a combination of mechanics and functionality of the Odyssey table with Pininfarina design. This model is only available with extraclear glass top so to appreciate the lines and meticulous care with which the model is made. The squared shape of the extensions gives guests greater comfort. The column with central hole is made of rigid polyurethane, painted black or white. The new base, arms, release lever and plates with slim and minimalist lines, are in Matt Silver finish. The glass is fixed to three plates in brushed aluminium the same colour as the other metal parts.

Dimensions: 165(255)x105 - H 75 cm

FINISHING MATERIALS

Frame	P165 matt silver
Column	P15 matt black P94 matt optic white
Visible metal parts	P165 matt silver
Тор	GXT transparent extraclear glass

FINISHING MATERIALS

GTR transparent glass

Omnia XXL



CS/4058-XXLV 220

Extending table from the Omnia series with fold-out extension system assisted by a braking mechanism. The one metre extension leaf is always in the same colour as the table structure.

Dimensions: 220(320)x120 - H 75 cm

Magic XL

CS/5078-G

High or low extending metal table with glass tops and extension leaves. Semi-automatic vertical extension system with swing action. The base is the same as that of the Magic J CS/5041 model. This new extension system makes it possible to obtain a usable top of 70 x 190 cm, which can comfortably seat 8. Aluminium frame.

Dimensions: 110(150-190)x70 - H 75 cm

FINISHING MATERIALS	
Frame	Тор
P173 graphite	GAB acid etched black frosted glass
P64 glossy white	GXW extrawhite frosted glass

_

FINISHING MATERIALSBase and structureTop and extension leavesP15 matt blackGB black frosted glassP94 matt whiteGXW extrawhite frosted glassP77 chromeGAW acid etched extrawhite frosted glassP165 matt silverGN frosted glass

Traslo



CS/4065

Extending metal table with top in new ceramic finish. New, automatic extension system with side rotation extension leaf which, from the centre position, rotates through 180° to reposition itself in line with one end of the table. The semi-circular movement is achieved by pivoting the extension leaf by means of a special mechanism which, in addition to allowing rotation, raises and lowers the top.

Four-legged base and frame in Black Nickel finish; 180x100 cm top with 100x100 cm extension leaf.

Dimensions: 180(280)x100 - H 75 cm





CS/4067-A

Contract table suitable for outdoor use. The standard 60 cm round top CS/20 D60 is used with this table. Cast iron base, metal round-section column and fixed plate. Embossed paint finish specifically for outdoor use. The aesthetic lines of this model make it an ideal partner for the Area 51 chair.

Dimensions: Ø 60 - H 75 cm

FINISHING MATERIALS	
Structure and frame	Тор
P118 black nickel	P133 stone grey ceramic

FINISHING MATERIALS	
Frame	Тор
P15 matt black	P38 black
P94 matt white	P126 matt white
P271 matt orange	P271 matt orange

calligaris ()

Howard



CS/6036-G - CS/6036-GC

Double bed based on a modified version of the Swamy bed structure, with a new removable soft linen covering. Storage compartment also available. Equipped for 160x200 cm slatted base.

Dimensions: 190x218 - H 112 cm

Password



CS/6031-20 / CS/6031-21 / CS/6031-22

New bedroom units from the Password series. Proportions and finishes are the same of existing models in the catalogue. Matt white and Taupe lacquer finish. The fronts are completely smooth, without any decoration or handles. Push-pull opening system.

Dimensions:

CS/6031-20: 2-drawer bedside chest 50x45 - H 45 cm CS/6031-21: 3-drawer chest 120x52 - H 80 cm CS/6031-22: 6-drawer tall chest 50x45 - H 120.3 cm



CS/6031-20

FINISHING MATERIALS

P176 matt taupe P126 matt white



Calligaris s.p.a.

Via Trieste, 12 33044 Manzano (Udine) Italy Tel. +39 0432 748 211 Fax +39 0432 750 104 calligaris@calligaris.it

Calligaris USA Inc.

P.O. Box 750 High Point, NC 27261 Phone +1 336 431 5500 Fax +1 336 431 5502 calligarisusa@calligaris.it

Calligaris Japan Y.K.

Kobe Fashion Mart 6W-06 6-9 Koyocho-naka Higashinada-ku Kobe 658-0032 Japan Phone +81 078 854 6120 Fax +81 078 856 4401 info@calligaris.co.jp

Calligaris d.o.o.

Ivana Gorana Kovačića 178 51314 Ravna Gora, Republika Hrvatska Phone +385 51 818 337 Fax +385 51 818 476 calligaris@ri.t-com.hr

Flagship Store Milano

Via Tivoli angolo Foro Buonaparte 20121 Milano (Mi) Italy Tel. +39 02 91988333 Fax +39 02 91988332 viativoli.milano@calligaris.it www.milano.calligaris.it

www.calligaris.com